YouGov / Sunday Times Survey Results



Sample Size: 1998 GB Adults Fieldwork: 3rd - 4th April 2014

Fieldwork: 3rd - 4th April 2014		V	oting i	intentio	on	2	2010 Vo	te	Ge	nder		Ad	je		Socia	l Grade
															П	
	Total	Con	Lab	Lib Dem	UKIP	Con	Lab	Lib Dem	Male	Female	18-24	25-39	40-59	60+	ABC1	C2DE
Weighted Sampl	e 1998	538	607	135	182	607	507	417	969	1029	238	506	683	571	1139	859
Unweighted Sample		492	626	126	206	550	525	428	969	1029	220	434	817	527	1269	729
	%	%	%	%	%	%	%	%	%	%	%	%	%	%	%	%
Headline Voting Intention [Excluding Don't knows and Wouldn't votes]																
Con	34	100	0	0	0	77	5	12	34	35	31	30	33	41	39	27
Lab	39	0	100	0	0	6	84	36	38	39	44	45	39	32	36	42
Lib Dem	9	0	0	100	0	2	1	33	8	9	9	7	8	10	10	7
Other	19	0	0	0	100	15	10	19	20	17	16	18	20	18	15	24
Other Parties Voting Intention			•	•	400		_	40	40	40		•		40		4.5
UKIP SNP / PCY	12 3	0	0	0	100	15 0	5 2	10 2	13 3	10 3	7 6	9 2	14 3	13 4	9	15 4
Green	2	0	0	0	0	0	2	5	2	3	3	6	1	0	2	3
BNP	0	0	0	0	0	0	0	0	0	0	0	0	0	0	0	1
Respect	Ö	0	0	0	0	0	1	0	0	1	0	1	1	0	0	0
Other	1	0	0	0	0	0	1	2	1	0	0	1	1	1	1	1
Non Voters		-				-			-							
Would Not Vote	7	0	0	0	0	2	2	4	6	8	12	12	6	3	6	9
Don't know	14	0	0	0	0	11	9	18	9	18	22	13	14	12	12	17
Apri. 2-3	April 3-4															
Do you approve or disapprove of the Government's	3-4															
record to date?																
Approve 32	33	83	8	43	20	63	12	26	37	29	31	35	31	34	39	25
Disapprove 54	52	6	85	38	68	21	80	61	53	51	37	51	57	53	46	59
Don't know 14	15	10	7	19	11	16	8	13	10	20	32	14	12	13	15	16
Mar	April															
27-26																
) J 4															
If there was a referendum on Britain's membership of the European Union, how would you vote?																
I would vote for Britain to remain a member of the European Union	42	39	59	71	7	31	54	57	47	38	48	47	39	40	49	33
I would vote for Britain to leave the European Union 36	37	43	30	13	87	51	31	27	39	35	22	29	40	46	33	43
I would not vote 5	5	2	2	1	2	2	2	2	4	6	9	9	3	1	4	6
Don't know 16	16	16	10	15	4	16	13	14	11	21	21	14	18	12	14	19

YouGov / Sunday Times Survey Results



Sample Size: 1998 GB Adults Fieldwork: 3rd - 4th April 2014

Part	•				Region				Housing Status	i	
Headline Voting Intention Excluding Don't knows and Wouldn't votes Con 34 35 41 33 31 19 40 15 28 35 42 41 41 46 26 19 40 40 41 41 46 26 49 40 40 41 41 46 26 49 40 40 41 41 46 26 49 40 40 41 46 46 46 46 46 46 46		Total	London			North	Scotland	Buying on a	authority/ Belongs to a	private	
Neadline Voting Intention Facility Neadline Voting Intention	Weighted Sam		256	649	428	492	174	1003	186	219	63
Headline Voting Intention	Unweighted Sam										
Con		%	%	%	%	%	%	%	%	%	%
Con											
Lab			I 05		00	0.4	40	1 40	4.5	-00	0.5
Lib Dem Other											
Other Parties Voting Intention UKIP 12 9 15 12 11 5 14 13 12 7 SNP / PCY 3 1 0 2 0 30 2 6 2 7 Green 2 2 3 2 2 2 1 1 1 5 1 1 1 5 3 BNP 0 0 0 0 0 0 0 1 1 1 0 0 0 0 Respect 0 0 0 0 0 1 1 1 0 0 0 0 Respect 1 0 0 1 1 1 0 0 0 0 1 0 0 Other 1 0 0 1 1 1 0 0 0 0 0 Non Voters Would Not Vote Don't know 14 11 14 16 14 11 14 15 14 10 12 33 April 2-3 34 Do you approve or disapprove of the Government's record to date? Approve 32 33 34 38 32 30 22 37 16 31 26 Don't know 14 15 17 17 15 14 13 13 11 10 37 If there was a referendum on Britain's membership of the European Union, how would you vote? I would vote for Britain to remain a member of the European Union I would vote for Britain to leave the European Union I would not vote of 5 5 4 7 3 4 3 3 3 4 3 3 3 4 3 3 3 4 3 3 3 3											
Common								-			
UKIP 12 9 15 12 11 5 14 13 12 7		19	13	19	17	13	30	10	21	22	17
SNP / PCY 3		12	9	15	12	11	5	14	13	12	7
Sepect September Sepect Sepect September											
BNP 0 0 0 0 0 0 1 1 1 0 0											
Non Voters 1 0 1 1 1 1 0 0 0 2 0	BNP	0	0	0		0	1	1	0	0	
Non Voters Would Not Vote Don't know April 2-3 3-4 11 14 16 14 11 14 16 14 11 14 10 12 33 34 38 32 30 22 37 16 31 26 27 27 28 38 27 29 39 40 41 24 41 46 26 19 18 26 19 10 10 10 10 10 10 10	Respect	0	0	0	1	1	0	0	1	0	0
Mould Not Vote Don't know	Other	1	0	1	1	1	1	0	0	2	0
Do you approve or disapprove of the Government's record to date? April 2-3 34 April 3-4 Apri	Non Voters		-					-			
April 2-3 April 3-4 April 2-3 April 3-4 April 2-3 April 3-4 April 2-3 April 2-3 April 3-4 April 2-3 Aprove or disapprove of the Government's record to date?	Would Not Vote										
Approve 32 33 34 38 32 30 22 37 16 31 26	Ap	ril April	11	14	16	14	11	14	10	12	33
Approve 32 33 34 38 32 30 22 37 16 31 26 59 38 50 45 53 56 65 49 74 59 38 50 45 51 17 17 15 14 13 13 11 10 37 59 38 50 65 65 65 65 65 65 65 65 65 65 65 65 65	Do you approve or disapprove of the Government's										
Disapprove 54 52 50 45 53 56 65 49 74 59 38 11 10 37 Mar 27-28 3-4 If there was a referendum on Britain's membership of the European Union, how would you vote? I would vote for Britain to remain a member of the European Union I would not vote 5 5 4 7 3 4 3 3 3 7 4 13	record to date?										
Don't know 14 15 17 17 15 14 13 13 11 10 37	Approve 3		34	38	32	30	22	37	16	31	26
If there was a referendum on Britain's membership of the European Union, how would you vote? I would vote for Britain to remain a member of the European Union I would vote for Britain to leave the European Union I would not vote I would not vo									74		
If there was a referendum on Britain's membership of the European Union, how would you vote? I would vote for Britain to remain a member of the European Union I would vote for Britain to leave the European Union I would not vote 5 5 4 7 3 4 3 3 7 4 13	Don't know 1	4 15	17	17	15	14	13	13	11	10	37
If there was a referendum on Britain's membership of the European Union, how would you vote? I would vote for Britain to remain a member of the European Union I would vote for Britain to leave the European Union I would not vote 5 5 4 7 3 4 3 3 7 4 13											
the European Union, how would you vote? I would vote for Britain to remain a member of the European Union I would vote for Britain to leave the European Union I would not vote											
European Union 42 42 53 39 40 40 54 41 27 54 36 1 would vote for Britain to leave the European Union 36 37 29 39 40 41 24 41 46 26 19 1 would not vote 5 5 4 7 3 4 3 3 7 4 13	·										
I would vote for Britain to leave the European Union 36 37 29 39 40 41 24 41 46 26 19 I would not vote 5 5 4 7 3 4 3 3 7 4 13		2 42	53	39	40	40	54	41	27	54	36
	· ·	6 37	29	39	40	41	24	41	46	26	19
Don't know 16 16 14 15 17 15 18 15 20 16 32	I would not vote	5	4	7	3	4	3	3	7	4	13
	Don't know 1	16	14	15	17	15	18	15	20	16	32

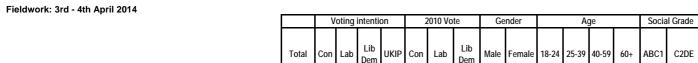
YouGov / Sunday Times Survey Results



Sample Size: 1998 GB Adults Fieldwork: 3rd - 4th April 2014

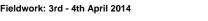
		Likelihood to vote	٧	oting	intenti	on	2	2010 Vo	te	Ge	nder		Ą	ge		Social	Grade			Region		
	Total	10 / 10	Con	Lab	Lib Dem	UKIP	Con	Lab	Lib Dem	Male	Female	18-24	25-39	40-59	60+	ABC1	C2DE	Lon- don	Rest of South	Midlands / Wales	North	Scot- land
Weighted Sample	1998	849	538	607	135	182	607	507	417	969	1029	238	506	683	571	1139	859	256	649	428	492	174
Unweighted Sample	1998	913	492	626	126	206	550	525	428	969	1029	220	434	817	527	1269	729	308	654	372	436	228
•	0/_	0/_	0/.	0/.	0/.	0/.	0/_	0/.	0/.	0/.	0/.	0/.	0/.	0/.	0/.	0/.	0/_	0/.	0/.	0/.	0/.	0/.

The European elections are held under a proportional voting system which gives smaller parties a better chance of winning seats than in general elections.	<i>Mar</i> 27-28	April 3-4																					
If there were an election to the European Parliament held tomorrow, which party would you vote for?																							
[Excluding Don't knows and Wouldn't votes] Conservative Labour Liberal Democrat UK Independence Party (UKIP) Green SNP/ Plaid Cymru BNP Some other party Non Voters Would not vote Don't know And, on a scale of 0 to 10 with 10 meaning	32 11 23 5 3 1	23 30 9 28 5 4 0 1	20 27 9 34 5 4 0 0	73 0 2 24 0 0 0 0 0	1 81 3 9 5 1 0 0	3 2 81 7 6 2 0 0	1 0 0 99 0 0 0 0	54 3 3 37 1 0 0 1	3 72 4 16 3 2 0 0	7 23 32 22 13 3 0 0	23 29 9 30 4 4 0 0	24 30 10 25 6 3 0 1	25 36 9 14 6 9 0 2 15 24	23 34 11 20 8 3 0 1	21 30 8 32 5 3 1 1	26 25 9 33 3 0 0	29 29 10 23 5 3 0 1	15 31 8 35 5 4 1 1	29 26 12 22 8 1 1 1 6	28 22 12 32 6 0 0	23 35 7 28 3 2 0 1	18 37 7 33 4 1 0 1	33 6 10 6 29 0 1
definitely would vote and 0 meaning would not vote, how likely are you to vote at the next European election? 0 – definitely will not vote 1 2 3 4 5 6 7 8 9 10 – definitely will vote	3 3 3 9 5 7 8 7	7 2 4 3 3 10 5 8 8 8	0 0 0 0 0 0 0 0	2 2 2 5 3 9 7 10 8 8 45	3 1 3 4 8 5 6 11 10 46	1 1 4 4 8 5 13 10 8 47	1 0 2 1 1 3 3 9 4 9 68	2 2 2 4 2 9 6 9 8 9	3 1 4 2 4 10 4 6 10 8 48	4 3 2 1 3 7 5 9 12 9 45	5 2 3 3 2 9 5 8 8 8	8 1 5 4 3 11 6 8 9 7	11 1 6 4 7 12 7 9 7 5	9 2 5 3 10 9 8 12 7 32	5 2 3 4 3 11 4 8 8 9 43	4 1 2 2 1 8 3 7 7 8 56	5 2 4 3 4 9 6 9 9	8 2 3 4 2 12 5 6 8 7 43	6 1 2 2 2 8 6 9 9	8 2 4 5 3 7 6 7 9 8	5 2 5 3 4 16 5 7 9 7	6 2 4 1 3 111 5 9 8 7	5 0 1 5 3 6 5 5 8 7 54



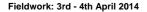


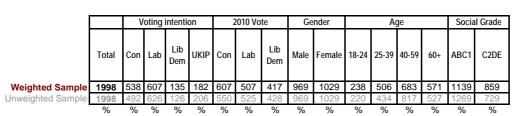
		Total	Con	Lab	Dem	UKIP	Con	Lab	Dem	Male	Female	18-24	25-39	40-59	60+	ABC1	C2DE
Weighted Sa		1998	538	607	135	182	607	507	417	969	1029	238	506	683	571	1139	859
Unweighted Sa	ample	1998	492	626	126	206	550	525	428	969	1029	220	434	817	527	1269	729
		%	%	%	%	%	%	%	%	%	%	%	%	%	%	%	%
	Mar	April															
	27-28	3-4															
Do you think that David Cameron is doing well or badly as Prime Minister?																	
Very well	7	6	19	2	2	1	14	2	2	7	5	4	7	5	7	8	4
Fairly well	, 35	35	74	12	48	32	61	14	31	35	35	34	32	35	38	39	30
TOTAL WELL	42	41	93	14	50	33	75	16	33	42	40	38	39	40	45	47	34
Fairly badly	28	28	5	40	30	32	16	38	35	27	29	28	30	28	26	28	28
Very badly	23	23	0	43	13	31	4	43	26	26	20	14	22	25	25	18	30
TOTAL BADLY	51	51	5	83	43	63	20	81	61	53	49	42	52	53	51	46	58
Don't know	7	8	2	2	8	3	5	3	7	6	11	21	9	7	4	8	9
Do you think Ed Miliband is doing well or badly as leader of the Labour party?							-										
Very well	4	4	0	11	1	0	1	9	2	4	3	2	4	4	3	3	5
Fairly well	25	23	7	50	23	9	9	45	22	22	23	23	23	22	23	21	25
TOTAL WELL	29	27	7	61	24	9	10	54	24	26	26	25	27	26	26	24	30
Fairly badly	34	33	39	27	48	25	33	29	44	32	34	28	32	34	34	35	30
Very badly	28	28	47	6	22	57	48	11	20	33	23	19	26	29	32	30	25
TOTAL BADLY	62	61	86	33	70	82	81	40	64	65	57	47	58	63	66	65	55
Don't know	10	13	6	6	6	8	9	6	13	8	17	27	15	11	7	11	15
Do you think that Nick Clegg is doing well or badly as leader of the Liberal Democrats?																	
Very well	2	2	3	2	5	0	2	1	2	2	1	3	2	1	2	2	1
Fairly well	20	17	25	11	56	6	22	11	24	17	17	15	18	19	15	19	14
TOTAL WELL	22	19	28	13	61	6	24	12	26	19	18	18	20	20	17	21	15
Fairly badly	30	30	37	27	26	28	35	27	35	29	32	25	32	30	32	32	28
Very badly	38	40	30	56	7	62	34	57	31	46	35	33	35	42	47	37	45
TOTAL BADLY	68	70	67	83	33	90	69	84	66	75	67	58	67	72	79	69	73
Don't know	9	10	5	4	6	4	7	4	8	6	14	24	14	8	5	9	13
Do you think that Nigel Farage is doing well or badly as leader of the UK Independence Party?																	
Very well	12	15	18	11	8	48	21	12	12	19	10	11	8	16	20	14	15
Fairly well	38	38	47	40	40	45	45	40	36	43	33	25	34	42	43	38	38
TOTAL WELL	50	53	65	51	48	93	66	52	48	62	43	36	42	58	63	52	53
Fairly badly	13	13	13	14	13	1	12	13	13	11	14	12	15	12	11	13	13
Very badly	17	15	9	20	20	1	8	20	19	13	16	15	19	13	13	15	14
TOTAL BADLY	30	28	22	34	33	2	20	33	32	24	30	27	34	25	24	28	27
Don't know	20	20	13	15	20	5	14	15	20	13	27	37	24	17	13	20	21





Fieldwork: 3rd - 4th April 2014											
					Region				Housing Status		
		Total	London	Rest of South	Midlands / Wales	North	Scotland	Own outright/ Buying on a mortgage	Rented from local authority/ Belongs to a Housing Association	Rented from private landlord	Don't know
Weighted S	ample	1998	256	649	428	492	174	1003	186	219	63
Unweighted S	Sample	1998	308	654	372	436	228	1012	179	226	60
	•	%	%	%	%	%	%	%	%	%	%
	Mar	April									
	27-28	3-4									
Do you think that David Cameron is doing well or badly											
as Prime Minister?	_	_		_	_	_			_	_	_
Very well	7	6	9	5	7	6	4	7	5	7	3
Fairly well	35	35	34	40	32	35	22	39	19	28	26
TOTAL WELL	42	41	43 31	45 24	39 32	41 27	26	46 27	24 27	35 31	29 28
Fairly badly	28 23	28 23	18	24 20	32 23	27 24	30 36	21	27 41	28	28 13
Very badly TOTAL BADLY	51	51	49	44	55	51	66	48	68	59	41
Don't know	7	8	8	10	7	8	9	7	8	6	31
Don't know	,	·		10	,	O	3	'	O	O	01
Do you think Ed Miliband is doing well or badly as leader of the Labour party?											
Very well	4	4	3	2	6	4	3	3	7	6	1
Fairly well	25	23	25	20	24	24	26	21	30	22	16
TOTAL WELL	29	27	28	22	30	28	29	24	37	28	17
Fairly badly	34	33	34	32	33	31	39	35	24	31	23
Very badly	28	28	23	32	25	30	22	31	25	25	23
TOTAL BADLY	62	61	57	64	58	61	61	66	49	56	46
Don't know Do you think that Nick Clegg is doing well or badly as leader of the Liberal Democrats?	10	13	15	14	13	10	11	10	14	16	36
Very well	2	2	4	1	1	1	1	2	1	2	0
Fairly well	20	17	17	19	15	19	12	17	15	16	15
TOTAL WELL	22	19	21	20	16	20	13	19	16	18	15
Fairly badly	30	30	29 37	31 38	36	26 44	31 48	32 42	19	32	22
Very badly	38 68	40 70	66	69	38 74		48 79		54	39	32 54
TOTAL BADLY Don't know	9	10	13	11	9	70	7 9 8	74 8	73 11	71 11	31
Don't know	9	10	13	11	9	10	0	0	11	11	31
Do you think that Nigel Farage is doing well or badly as leader of the UK Independence Party?											
Very well	12	15	19	16	10	16	11	16	14	8	2
Fairly well	38	38	38	40	40	36	30	43	41	32	22
TOTAL WELL	50	53	57	56	50	52	41	59	55	40	24
Fairly badly	13	13	12	12	12	13	14	13	11	13	18
Very badly	17	15	15	12	15	16	20	11	17	23	15
TOTAL BADLY	30	28	27	24	27	29	34	24	28	36	33
Don't know	20	20	17	19	23	19	25	17	18	23	43





Mar	April
27-28	3-4

Do you think the Conservative and Liberal Democrat	
coalition partners are working together well or badly?	

very well	3	2	5	1	4	1	4	1	2	3	1	2	3	2	2	3	2	
Fairly well	32	32	59	14	62	22	48	16	39	34	30	27	29	33	33	38	23	
TOTAL WELL	35	34	64	15	66	23	52	17	41	37	31	29	32	35	35	41	25	ı
Fairly badly	32	33	27	41	21	37	32	39	34	33	34	25	33	33	36	32	35	
Very badly	24	24	5	40	10	35	11	39	20	24	23	20	23	25	25	19	30	
OTAL BADLY	56	57	32	81	31	72	43	78	54	57	57	45	56	58	61	51	65	ı
Don't know	Q	۵	3	3	1	5	5	5	6	6	12	26	11	6	1	Ω	11	

Do you think this coalition government is good or bad for people like you?

very good	3	3	U		U		J		-	3	~	_	-	_	3	3	_
Fairly good	19	18	39	8	36	11	30	10	21	21	16	16	17	20	19	23	13
TOTAL GOOD	22	21	45	9	44	12	35	11	25	24	18	18	21	22	22	26	15
Fairly bad	25	25	19	32	23	28	25	28	28	24	26	23	24	26	26	27	22
Very bad	27	26	7	47	8	33	10	47	22	28	23	20	21	28	28	21	32
TOTAL BAD	52	51	26	79	31	61	35	75	50	52	49	43	45	54	54	48	54
Doesn't make much difference either way	21	22	27	10	21	24	26	12	21	19	25	19	25	21	21	20	25
Don't know	6	6	2	2	4	3	4	3	4	5	7	19	9	3	2	5	7

Do you think the coalition government is managing the economy well or badly?

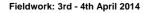
my well or badly?			_				_			_		_						
Very w	ell 10	7	20	2	7	5	15	2	5	8	6	6	7	7	8	9	5	
Fairly w	ell 34	34	68	12	52	38	59	16	33	36	32	25	32	34	40	38	29	
TOTAL WE	L 44	41	88	14	59	43	74	18	38	44	38	31	39	41	48	47	34	ĺ
Fairly back	lly 30	30	8	46	26	30	17	39	36	27	32	31	31	30	28	30	30	
Very bac	lly 17	20	1	37	9	22	3	38	18	22	18	14	19	22	20	15	26	
TOTAL BADI	Y 47	50	9	83	35	52	20	77	54	49	50	45	50	52	48	45	56	ĺ
Don't kno	w 10	9	3	3	5	5	6	5	8	7	12	25	12	7	4	9	10	

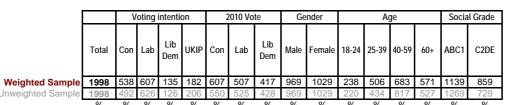






Fieldwork: 3rd - 4th April 2014	_										
					Region				Housing Status	1	
		Total	London	Rest of South	Midlands / Wales	North	Scotland	Own outright/ Buying on a mortgage	Rented from local authority/ Belongs to a Housing Association	Rented from private landlord	Don't know
Weighted Sam	nple	1998	256	649	428	492	174	1003	186	219	63
Unweighted San	nple	1998	308	654	372	436	228	1012	179	226	60
		%	%	%	%	%	%	%	%	%	%
27	1ar '-28	April 3-4									
Do you think the Conservative and Liberal Democrat											
coalition partners are working together well or badly?											
Very well	3	2	2	3	2	2	2	3	2	2	1
	32	32	34	34	31	29	26	34	21	26	17
TOTAL WELL 3	35	34	36	37	33	31	28	37	23	28	18
Fairly badly 3	32	33	32	32	35	35	28	37	25	29	29
Very badly 2	24	24	22	20	23	26	36	21	46	29	22
	56	57	54	52	58	61	64	58	71	58	51
Don't know	9	9	10	11	9	8	7	6	6	14	31
Do you think this coalition government is good or bad for people like you?											
	3	3	5	2	2	3	1	3	0	2	0
	19	18	18	20	17	18	18	20	10	18	13
	22	21	23	22	19	21	19	23	10	20	13
,	25	25	24	25	27	27	17	26	24	23	13
	27	26	21	21	25	28	40	24	42	29	23
	52	51	45	46	52	55	57	50	66	52	36
	21	22 6	24 8	25 6	24 5	17 6	21 4	23 4	18 6	21	23 27
Don't know	6	6	8	ь	5	ь	4	4	б	6	21
Do you think the coalition government is managing the economy well or badly?			·					•			
	10	7	8	6	8	8	3	9	2	6	1
	34	34	34	39	31	33	27	39	19	29	24
	14	41	42	45	39	41	30	48	21	35	25
. , ,	30	30	32	26	37	27	30	30	29	31	23
	17	20	16	17	15	25	32	16	40	23	23
	17	50	48	43	52	52	62	46	69	54	46
Don't know 1	10	9	9	11	9	8	8	7	9	12	28





Unweighted	Sample	1998	492	020	120	200	220		428	909	1029	220	434	017	227	1209	729
		%	%	%	%	%	%	%	%	%	%	%	%	%	%	%	%
	Mar	April															
	27-28	3-4															
In your opinion how good or bad is the state of																	
Britain's economy at the moment?			_				_					_				_	
Very good	2	1	4	1	0	1	3	1	0	2	1	2	2	1	1	2	1
Quite good	19	19	45	6	24	15	35	9	15	21	16	13	18	18	23	21	15
TOTAL GOOD	21	20	49	7	24	16	38	10	15	23	17	15	20	19	24	23	16
Neither good nor bad	30	32	37	30	35	34	39	28	30	30	35	31	31	32	34	34	30
Quite bad	33	30	11	42	31	31	16	39	42	30	31	28	30	33	28	30	31
Very bad		13	2	19	8	17	4	22	10	13	12	10	12	13	14	9	17
TOTAL BAD	45	43	13	61	39	48	20	61	52	43	43	38	42	46	42	39	48
Don't know	4	4	1	1	1	2	3	2	3	4	5	15	7	2	1	4	5
How do you think the financial situation of your																	
household will change over the next 12 months?										i							
Get a lot better		2	4	2	3	2	4	2	1	3	2	5	2	2	1	2	2
Get a little better		16	30	11	21	8	23	10	15	19	12	15	21	15	12	18	12
TOTAL BETTER		18	34	13	24	10	27	12	16	22	14	20	23	17	13	20	14
Stay about the same		40	47	33	47	40	48	31	42	37	44	44	39	36	44	45	34
Get a little worse		26	15	35	24	33	18	35	30	25	27	14	21	30	31	23	31
Get a lot worse		11	2	18	3	12	3	19	9	11	10	8	10	13	10	7	16
TOTAL WORSE		37	17	53	27	45	21	54	39	36	37	22	31	43	41	30	47
Don't know	5	5	2	2	2	5	5	2	3	5	5	15	6	4	2	5	6

Britain has now withdrawn troops from the Helmand province of Afghanistan and is due to withdraw all troops from Afghanistan by the end of the year

Do you Britain is right or wrong to withdraw troops from Afghanistan?

Right to withdraw troops	83	88	83	87	90	87	84	86	84	82	71	72	87	91	82	84
Wrong to withdraw troops	5	5	7	2	4	5	7	4	7	4	9	8	5	2	6	5
Don't know	12	7	9	12	6	8	9	10	9	15	21	20	8	6	12	11

Do you think that British military involvement in Afghanistan has or has not be worthwhile?

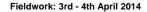
worthwhile?		_				_			_		_				_	
Has been worthwhile	25	34	27	28	19	30	28	20	26	23	18	28	26	23	28	21
Has not been worthwhile	56	50	59	53	73	53	58	61	60	52	52	47	58	63	52	61
Don't know	19	16	14	19	8	17	13	18	14	24	30	25	16	13	20	18

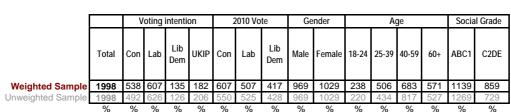






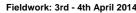
Fieldwork: 3rd - 4th April 2014						Dogion			I	Housing Status		
						Region	1			Housing Status	· 	
			Total	London	Rest of South	Midlands / Wales	North	Scotland	Own outright/ Buying on a mortgage	Rented from local authority/ Belongs to a Housing Association	Rented from private landlord	Don't know
	Weighted \$	Sample		256	649	428	492	174	1003	186	219	63
	Unweighted	Sample	1998	308	654	372	436	228	1012	179	226	60
			%	%	%	%	%	%	%	%	%	%
		Mar	April									
		27-28	3-4									
In your opinion how good or ba												
Britain's economy at the mome		•									•	•
	Very good	2	1	2	1	1	1	2	2	1	0	0
	Quite good	19	19	24	19	20	19	9	23	11	15	7
	TOTAL GOOD		20 32	26 33	20 34	21 36	20 29	11 25	25 33	12 25	15 28	7 25
	Neither good nor bad											
	Quite bad Very bad	33 12	30 13	24 12	31 10	28 11	31 14	39 22	29 11	40 18	32 17	24 18
	TOTAL BAD		43	36	41	39	45	61	40	58	49	42
	Don't know		43	6	5	4	5	2	2	4	7	26
	Don't know	4	•	1 0	3	-	3	2	1 2	4	,	20
How do you think the financial household will change over the	e next 12 months? Get a lot better Get a little better		2 16	2 21	2 15	1 14	2 16	2 13	2 17	2 7	2 18	0 9
	TOTAL BETTER	19	18	23	17	15	18	15	19	9	20	9
	Stay about the same		40	37	43	41	40	35	43	30	35	35
	Get a little worse	25	26	23	24	28	27	31	28	34	22	16
	Get a lot worse	11	11	10	10	11	11	12	7	21	17	13
	TOTAL WORSE		37	33	34	39	38	43	35	55	39	29
	Don't know	5	5	7	5	4	5	6	3	5	7	27
Britain has now withdrawn troo province of Afghanistan and is troops from Afghanistan by the	due to withdraw all end of the year											
Do you Britain is right or wrong from Afghanistan?	g to withdraw troops			_					_			
	Right to withdraw troops		83	81	80	85	85	83	87	79	78	60
	Wrong to withdraw troops		5	5	5	5	5	7	4	5	6	12
	Don't know		12	14	15	9	10	10	9	16	16	28
Do you think that British militar Afghanistan has or has not be	•		25	25	25	25	26	20	26	20	30	15
	Has not been worthwhile		56	53	53	56	59	61	58	56	51	40
	Don't know		19	21	22	19	14	19	16	24	19	45
				•	_			-		= :	-	







	%	%	%	%	%	%	%	%	%	%	%	%	%	%	%	%
After Western troops have withdrawn from Afghanistan do you think the Afghan government will or will not be able to maintain peace and security in the country?																
The Afghan government will probably be able to maintain security once Western troops have gone	13	16	15	10	5	13	16	10	15	12	19	20	11	7	14	12
The Afghan government will probably NOT be able to maintain security once Western troops have gone	67	71	66	68	85	72	66	71	71	63	46	55	75	76	67	67
Don't know	20	13	19	22	10	15	18	20	14	26	35	25	14	17	19	21
How likely do you think it is that the Taliban will return to power in Afghanistan once Western troops have withdrawn?						_										
Very likely	17	16	18	12	30	19	19	14	21	14	6	11	19	27	15	21
Fairly likely	48	52	51	47	49	49	49	53	47	48	34	40	55	51	49	46
TOTAL LIKELY	65	68	69	59	79	68	68	67	68	62	40	51	74	78	64	67
Not very likely	13	13	16	19	9	12	13	13	16	11	22	22	10	5	15	11
Not likely at all	2	2	1	1	0	2	2	1	2	2	2	3	1	1	1	2
TOTAL NOT LIKELY	15	15	17	20	9	14	15	14	18	13	24	25	11	6	16	13
Don't know	20	17	14	21	12	18	16	20	14	26	36	25	16	16	20	20
Which of the following best reflects your view? Western countries should continue to support and fund the Afghanistan government to stop it collapsing and once again becoming a home for terrorist organisations	27	30	34	34	22	25	32	33	35	20	29	30	29	22	31	22
Western countries no longer need to support or fund the Afghanistan government, the work and support we have given already should stop the country becoming a home for terrorist organisations again Western countries interfering in Afghanistan is counter	14	16	15	13	12	15	16	11	14	14	11	16	15	13	14	15
productive - Afghanistan may become a home for terrorists again, but there is nothing that the West could or should do that would help prevent it	36	37	31	30	56	39	31	38	35	36	25	27	36	47	34	38
None of these	5	4	5	5	6	4	4	5	5	5	7	8	4	3	5	5
Don't know	18	13	15	18	4	16	16	13	10	25	28	20	15	14	16	20

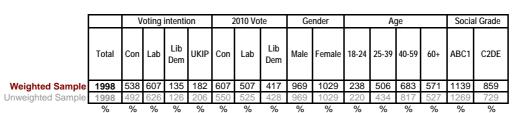




Fieldwork: 3rd - 4th April 2014										
				Region				Housing Status	;	
	Total	London	Rest of South	Midlands / Wales	North	Scotland	Own outright/ Buying on a mortgage	Rented from local authority/ Belongs to a Housing Association	Rented from private landlord	Don't know
Weighted Sampl	le 1998	256	649	428	492	174	1003	186	219	63
Unweighted Sample	le 1998	308	654	372	436	228	1012	179	226	60
	%	%	%	%	%	%	%	%	%	%
After Western troops have withdrawn from Afghanistan do you think the Afghan government will or will not be able to maintain peace and security in the country?										
The Afghan government will probably be able to maintain security once Western troops have gone	13	14	12	13	14	12	12	14	20	14
The Afghan government will probably NOT be able to	67	64	68	66	65	74	73	60	52	37
maintain security once Western troops have gone Don't know	20	23	20	21	21	14	15	26	27	49
How likely do you think it is that the Taliban will return to power in Afghanistan once Western troops have withdrawn? Very likely Fairly likely	17 48	13 46	19 48	17 50	17 47	22 44	19 51	19 43	8 47	7 25
TOTAL LIKELY	65	59	67	67	64	66 16	70	62	55	32
Not very likely Not likely at all	13 2	15 2	12 1	13 2	13 3	0	10 2	17 1	18 1	19 5
TOTAL NOT LIKELY	15	17	13	15	16	16	12	18	19	24
Don't know	20	25	21	18	21	18	18	22	26	44
Which of the following best reflects your view? Western countries should continue to support and fund the Afghanistan government to stop it collapsing and once again becoming a home for terrorist organisations. Western countries no longer need to support or fund the Afghanistan government, the work and support we have given already should stop the country becoming a home for terrorist organisations again.	27 14	34	25 15	26 14	28 14	24	28 14	23	29 16	17 7
Western countries interfering in Afghanistan is counter productive - Afghanistan may become a home for terrorists again, but there is nothing that the West could or should do that would help prevent it	36	31	36	36	35	41	39	29	28	25
None of these	5	6	6	4	5	5	4	5	5	12

Don't know





Do you think the price of your current home has increased or decreased in the last year, or stayed about the same?

[Only asked to home owners; n=1012]

Increased a lot	6	8	6	11	9	8	3	8	8	4	12	10	5	5	8	4
Increased a little	46	58	40	48	41	52	42	47	46	47	25	43	50	48	50	42
TOTAL INCREASED	52	66	46	59	50	60	45	55	54	51	37	53	55	53	58	46
Stayed about the same	33	26	40	23	35	29	38	30	30	35	34	31	33	33	29	38
Decreased a little	7	4	8	6	11	5	9	7	7	8	8	6	7	8	6	9
Decreased a lot	2	0	2	0	2	1	3	1	1	2	2	1	1	2	1	3
TOTAL DECREASED	9	4	10	6	13	6	12	8	8	10	10	7	8	10	7	12
Don't know	6	4	5	13	2	5	5	7	7	4	18	9	4	4	6	5

Thinking about people SELLING their homes, which of the following applies to you?

[Only asked to home owners; n=1012]

I am currently trying to sell my home I am interested in selling my home, but could not afford to move to the sort of property I would like to buy instead I am interested in selling my home, but would not get enough money for it and am waiting for the market to I am not currently considering selling my home 78 71 73 71 None of these 11 12 Don't know

Thinking about BUYING property, which of the following applies to you?

I am currently looking to buy a property I would like to be able to buy a property, but cannot

13 16 14 15 currently afford to I am not currently considering buying a property 67 60 63 61 None of these 13 15 Don't know

Have you applied for, or tried to applied for a mortgage in the last few years?

Yes, to buy a property 12 9 Yes, to remortgage a property I already owned 8 8 No, I have not 83 80 Don't know

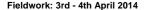


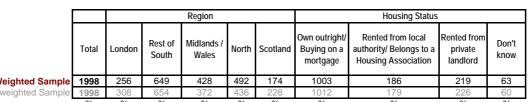
66 74

27 13

48 46

9 11





Weighted Sample 1998 Unweighted Sample Do you think the price of your current home has increased or decreased in the last year, or stayed about the same? [Only asked to home owners; n=1012] Increased a lot Increased a little **TOTAL INCREASED** Stayed about the same Decreased a little Decreased a lot **TOTAL DECREASED** Don't know Thinking about people SELLING their homes, which of the following applies to you? [Only asked to home owners; n=1012] I am currently trying to sell my home I am interested in selling my home, but could not afford to move to the sort of property I would like to buy instead I am interested in selling my home, but would not get enough money for it and am waiting for the market to I am not currently considering selling my home None of these Don't know Thinking about BUYING property, which of the following applies to you? I am currently looking to buy a property I would like to be able to buy a property, but cannot currently afford to I am not currently considering buying a property None of these Don't know Have you applied for, or tried to applied for a mortgage in the last few years? Yes, to buy a property

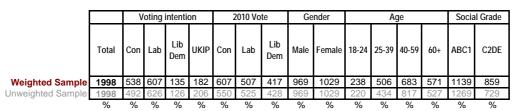
Yes, to remortgage a property I already owned

No, I have not

Don't know



Fieldwork: 3rd - 4th April 2014





And how easy or difficult have you found it to get an offer of a mortgage?

[Only asked to respondents who have applied for or tried to apply for a mortgage in the last few years; n=291]

Very easy	34	43	28	40	30	41	31	42	32	37	23	31	42	30	37	28
Fairly easy	43	39	47	35	45	39	51	31	41	45	37	42	43	58	43	42
TOTAL EASY	77	82	75	75	75	80	82	73	73	82	60	73	85	88	80	70
Fairly difficult	16	12	20	11	19	17	12	19	20	12	26	18	11	0	14	21
Very difficult	5	1	4	10	6	3	3	6	5	6	7	7	2	12	5	6
TOTAL DIFFICULT	21	13	24	21	25	20	15	25	25	18	33	25	13	12	19	27
Don't know	2	4	1	3	0	0	4	2	3	1	8	1	1	0	1	3

In recent years the government have offered support to people buying homes by offering interest free loans to people buying new build houses and guarantees to banks to encourage them to offer mortgages of up to 95% of the value of a property. This is called the "Help to buy" scheme.

Generally speaking do you support or oppose these policies?

Support	56	67	53	62	55	65	54	54	52	60	51	54	57	59	57	54
Oppose	24	18	27	29	33	19	27	30	31	18	16	24	26	26	26	22
Don't know	20	15	20	9	12	16	20	16	17	22	33	22	17	16	17	23

Fieldwork: 3rd - 4th April 2014

				Region				Housing Status		
	Total	London	Rest of South	Midlands / Wales	North	Scotland	Own outright/ Buying on a mortgage	Rented from local authority/ Belongs to a Housing Association	Rented from private landlord	Don't know
Weighted Sample	1998	256	649	428	492	174	1003	186	219	63
Unweighted Sample	1998	308	654	372	436	228	1012	179	226	60
	0/	0/	0/	0/	0/	0/	0/	0/	0./	0/



And how easy or difficult have you found it to get an offer of a mortgage?

[Only asked to respondents who have applied for or tried to apply for a mortgage in the last few years; n=291]

Very easy	34	29	35	31	36	47	38	25	34	60
Fairly easy	43	51	44	35	47	37	45	64	42	13
TOTAL EASY	77	80	79	66	83	84	83	89	76	73
Fairly difficult	16	14	14	23	14	11	11	0	18	27
Very difficult	5	5	6	7	3	4	3	11	3	0
TOTAL DIFFICULT	21	19	20	30	17	15	14	11	21	27
Don't know	2	2	1	4	0	0	2	0	3	0

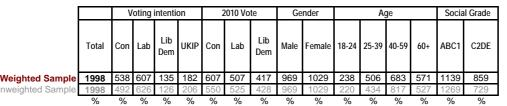
In recent years the government have offered support to people buying homes by offering interest free loans to people buying new build houses and guarantees to banks to encourage them to offer mortgages of up to 95% of the value of a property. This is called the "Help to buy" scheme.

Generally speaking do you support or oppose these policies?

14

Support	56	53	54	57	60	53	58	49	52	39
Oppose	24	23	27	23	22	27	27	24	24	17
Don't know	20	24	20	20	18	20	16	27	24	44

Fieldwork: 3rd - 4th April 2014



	Total	Con	Lab	Lib Dem	UKIP	Con	Lab	Lib Dem	Male	Female	18-24	25-39	40-59	60+	ABC1	C2DE
Weighted Sample	1998	538	607	135	182	607	507	417	969	1029	238	506	683	571	1139	859
Unweighted Sample	1998	492	626	126	206	550	525	428	969	1029	220	434	817	527	1269	729
	%	%	%	%	%	%	%	%	%	%	%	%	%	%	%	%
And do you think they are or are not responsible																
policies for the government to follow?		_													_	
Are responsible policies	46	61	44	44	41	57	42 30 28	43	44	47	39	44	46	49	47	44
Are not responsible policies	27	20	32	33 24	37 22	20	30	35 22	36 20	19	24 37	27 28	30 24	26	29	25 31
Don't know	27	19	24	24	22	23	28	22	20	33	37	28	24	25	24	31
And thinking about the longer term effect of the Help to Buy scheme, do you think it is Probably increasing house prices Probably bring house prices down Probably not having any real effect on house prices Don't know Thinking about the longer term rises in house prices, which of the following best reflects your view?	45 5 28 21	48 3 35 14	49 8 24 19	53 9 22 16	55 4 29 11	44 4 35 17	48 6 26 19	51 5 26 17	55 6 24 15	36 5 33 26	38 6 18 38	40 9 27 23	48 5 30 17	49 2 32 16	48 5 27 20	42 6 30 22
House prices will probably keep on rising - so long as there is limited housing and lots of demand prices will keep on increasing	45	55	47	49	46	51	45	42	50	40	41	44	46	46	48	41
House price rises are unsustainable - people can't afford to pay so much money and sooner or later prices will crash	38	32	39	40	40	34	40	43	37	38	29	37	40	39	36	40
Neither Don't know	5 12	6 7	5 9	4 8	5 9	6 9	4 11	5 10	4 9	7 15	5 25	5 14	5 9	6 10	5 11	6 13





Fieldwork: 3rd - 4th April 2014													
		Region					Housing Status						
	Total	London	Rest of South	Midlands / Wales	North	Scotland	Own outright/ Buying on a mortgage	Rented from local authority/ Belongs to a Housing Association	Rented from private landlord	Don't know			
Weighted Sample	1998	256	649	428	492	174	1003	186	219	63			
Unweighted Sample	1998	308	654	372	436	228	1012 179		226 60				
	%	%	%	%	%	%	%	%	%	%			
And do you think they are or are not responsible policies for the government to follow?													
Are responsible policies	46	43	43	46	52	40	47	38	41	24			
Are not responsible policies	27	30	30	26	24	31	29	29 27		25			
Don't know	27	27	27	28	24	29	24	35	30	51			
And thinking about the longer term effect of the Help to Buy scheme, do you think it is Probably increasing house prices Probably bring house prices down Probably not having any real effect on house prices Don't know	45 5 28 21	57 3 19 20	47 5 29 19	42 7 25 26	39 6 36 20	47 5 29 20	47 6 30 17	40 7 25 27	37 6 29 29	28 2 24 46			
Thinking about the longer term rises in house prices, which of the following best reflects your view?													
House prices will probably keep on rising - so long as there is limited housing and lots of demand prices will keep on increasing	45	52	47	44	41	36	47	41	43	24			
House price rises are unsustainable - people can't afford to pay so much money and sooner or later prices will crash	38	35	36	38	39	39	37	42	37	30			
Neither Don't know	5 12	5 8	4 12	5 12	7 13	7 18	6 9	2 16	4 16	5 41			



YouGov Weighting Data

In addition to weighting by age, gender, social class and region (weighted and unweighted figures shown in the tables), YouGov also weighted its raw data by newspaper readership and political party identification:

Unweighted no. Weighted no.

	Onweignted no.	vveignted n
Age and Gender		
Male 18 t	o 24 200	252
Male 25 t	o 39 393	338
Male 40 t	o 59 271	260
Male	60 + 115	118
Female 18 t	o 24 234	254
Female 25 t	o 39 424	346
Female 40 t	o 59 256	312
Female	60 + 119.886	436
Region		
North Eng	land 271	328
Midla	ands 201	192
	1 308	256
Lor	ndon 453	458
South Eng	land 101	100
W	ales 228	174
Scot	land 491.52	724
Social Grade		
	AB 545	579
	C1 313	420
	C2 416	440
	DE 559.361	335
Newspaper Type		
Express /	Mail 248	470
Sun /	Star 146	200
Mirror / Re	cord 158	90
Guardian / Indepen	dent 118	190
FT / Times / Teleg	raph 278	230
Other Pa	aper 715	500
No Pa	aper 319.638	687
Political Party Identification		
La	bour 515	559
Conserva	ative 177	220
Liberal Demo	ocrat 51	34
SNP/Plaid Cy	mru 120	46
Ot	hers 448	500
None	/ DK 639.36	0

YouGov is a member of the British Polling Council and abides by its rules.

For more information on the methodology, please go to <code>yougov.co.uk/publicopinion/methodology</code>

Or visit our website: <code>yougov.co.uk</code>